

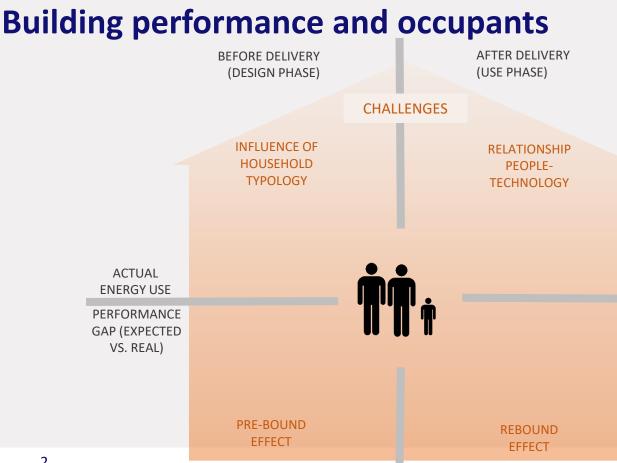


#### Data-driven occupancy patterns

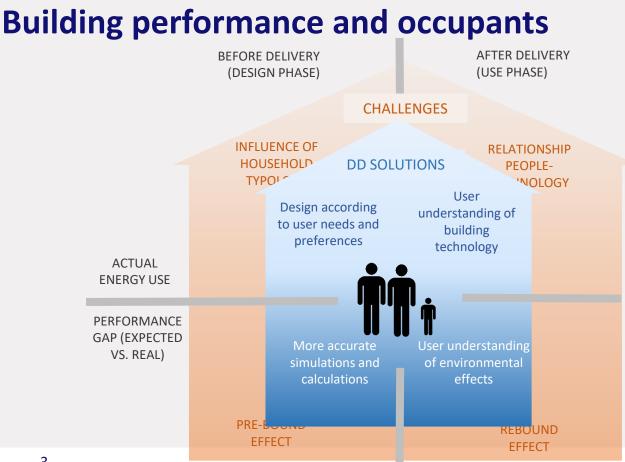
What occupancy factors are important to predict building performance?

Dr. Olivia Guerra-Santin

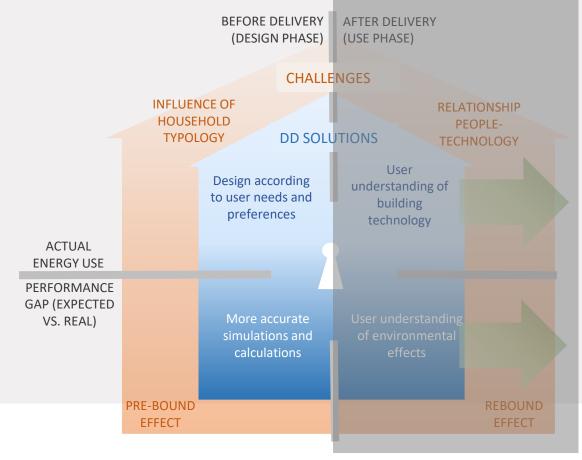
Chair of Smart Architectural Technologies, Department of the Built Environment



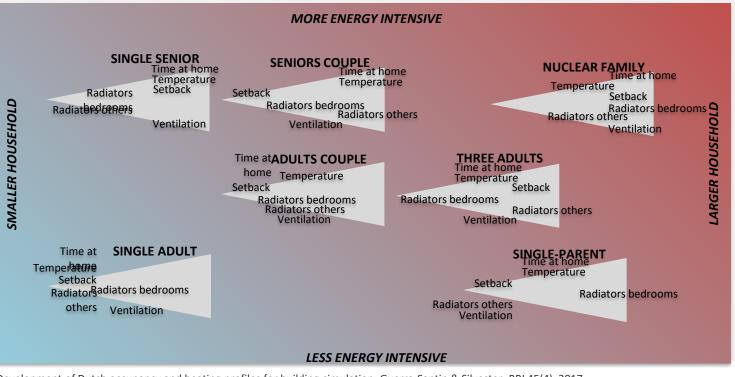




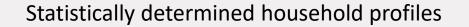


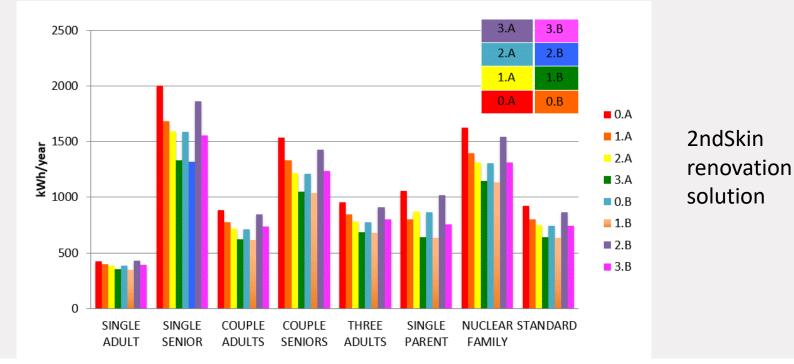


Statistically determined household profiles



Development of Dutch occupancy and heating profiles for building simulation. Guerra-Santin & Silvester. BRI 45(4), 2017





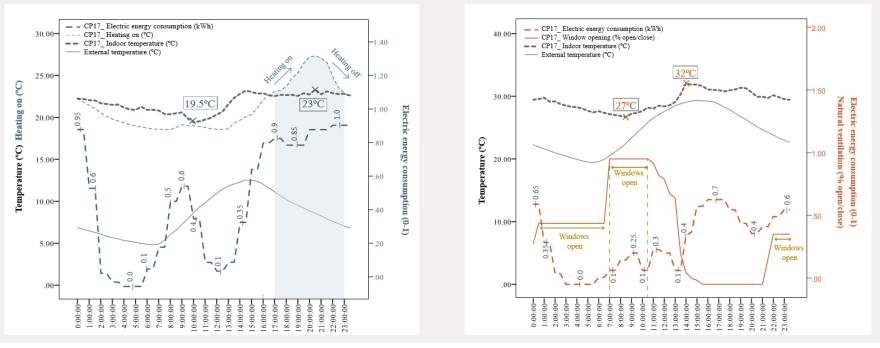
Considering user profiles and occupants' behaviour on a zero energy renovation strategy for multi-family housing in the Netherlands. Guerra-Santin et al. Energy Efficiency 11(7) 1847-1870.



https://link.springer.com/article/10.1007/s12053-018-9626-8

6

#### **Building monitoring**



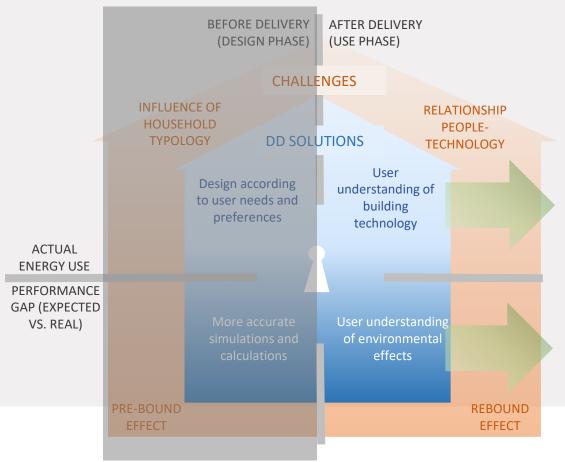
Understanding the performance gap in energy retrofitting: Measured input data for adjusting building simulation models.

Cuerda et al. ENB 209, 2020

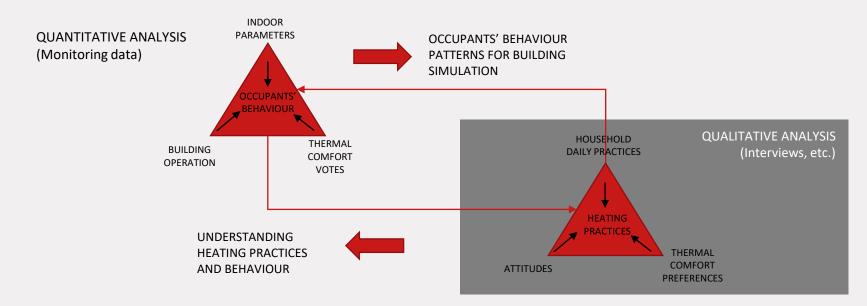
7

https://doi.org/10.1016/j.enbuild.2019.109688

### **Building performance and occupants**



Mixed methods incl. data mining complemented by walkthroughs, interviews, etc.



Actual needs and preferences

9

#### Occupancy practices

#### Drivers for behaviour

Mixed methods approach to determine occupants' behaviour – Analysis of two case studies, Guerra-Santin et al. ENB 130 546-566, 2016.

https://doi.org/10.1016/j.enbuild.2016.08.084

Mixed methods incl. data mining complemented by walkthroughs, interviews, etc.

#### Needs WORKING CONDITION

Preferences DIFFERENCES COMFORT/ FAMILY MEMBERS

Occupancy practices

SHOWER, DRINK TO KEEP WARM ADJUSTMENT CLOTHING

Drivers for behaviour

ENVIRONMENT REDUCING ENERGY COSTS COMFORT CONVENIENCE

